

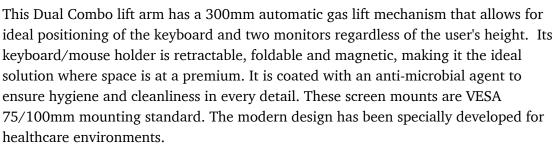


Presentation Part Number: WM 226.188

Medical Arm Dual Combo Lift Foldable and adjustable in height Rail 1200 mm, Weight supported balancing scale from 4 to 10 Kg







Technical specifications:

- * Integrated cable management * Foldable, retractable and magnetised $580 \times 200 \text{ mm}$ keyboard stand. This takes up only 100 mm of folded keyboard and 490 mm of retracted keyboard. It also allows the keyboard to be rotated 110° to the right and 110° to the left. Its ball-and-socket joint is ideal for saving space. The mounting heads comply with the VESA MIS-D 75 mm and 100 mm screen mounting standard
- * Screen tilt: 10° down and 15° up * It has a safety stop button for height adjustment, which allows the arm to remain in the selected position. * Equipped with a handle on the right and left side to allow for height adjustment of the system.
- * Maximum load of the system 4 10 Kg. * The horizontal rail for the two screens is 721mm and can accommodate two screens with a maximum weight of 8kg each.
- * Please check the width of your screens, if necessary contact our technical department for a longer dimension * Colour RAL 5013 cobalt blue and RAL 9016 traffic white
- * Warranty: 5 years







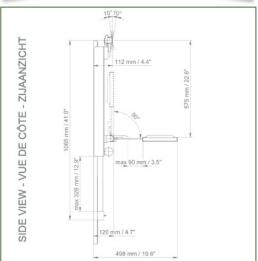
Technical specifications

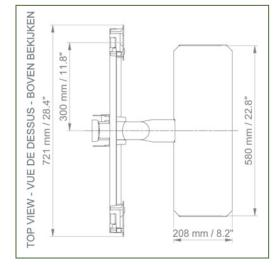
Part Number: WM 226.188

Medical Arm Dual Combo Lift Foldable and adjustable in height Rail 1200 mm, Weight supported balancing scale from 4 to 10 Kg $\,$









Monitor fitting: VESA 75/100 mm

Color: Decorative parts: RAL 5013 cobalt blue **Aluminium parts:** RAL 9016 traffic white **Balance scale of this medical arm:** 4 - 10 Kg

Product weight: 13 Kg Maximum weight per screen: 8 Kg

Height adjustment: parallel mechanism for a constant viewing angle

Safety: Has a safety stop button for height adjustment, which allows the medical arm to

stay in the chosen position.












Visual Part Number: WM 226.188

Medical Arm Dual Combo Lift Foldable and adjustable in height Rail 1200 mm, Weight supported balancing scale from 4 to 10 Kg

















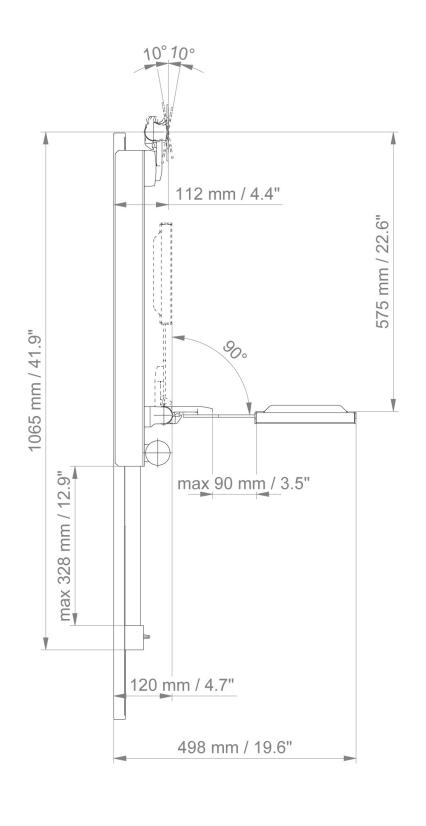


Part Number: WM 226.188

Technical drawing of this Combo Lift configuration

Medical Arm Dual Combo Lift Foldable and adjustable in height Rail 1200 mm, Weight

supported balancing scale from 4 to 10 Kg





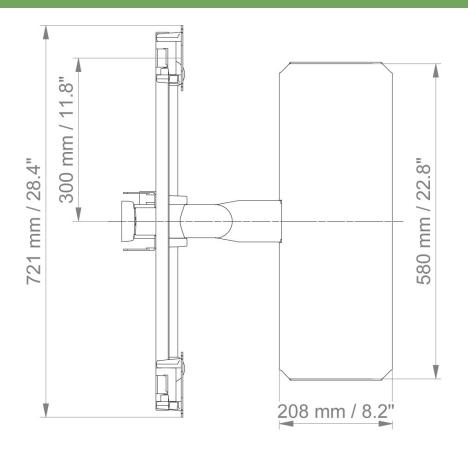




Technical drawing of this Combo Lift configuration

Part Number: WM 226.188

Medical Arm Dual Combo Lift Foldable and adjustable in height Rail 1200 mm, Weight supported balancing scale from 4 to 10 Kg





Product Highlights:

Height adjustable arms offer full cable integration and easy cleaning for infection control in all critical care areas of the clinical environment. Our 5-year warranty ensures reliable, trouble-free and maintenance-free operation. The swivel function at the point of attachment as well as the tilt and swivel function of the monitor adaptation offer optimal positioning of your device. The height-adjustable arm in its extended version is a two-part arm with a central pivot point between the two arm sections. All bottom mounted monitors have the safety feature of a 20° tilt stop.

