


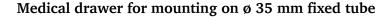


Presentation Part Number: WM 227.124

Medical Drawer with (2) side rails  $25 \times 10 \times 350$  mm Internal dimensions  $375 \times 335 \times 85$  mm For mounting on fixed  $\emptyset$  35mm tube







This storage drawer with an internal dimension of  $375 \times 335 \times 85$  mm is the ideal space for storing all medical accessories. Its anodised, HPL and ABS surface is scratch, shock and disinfectant resistant.

The materials used are aluminium and HPL (high pressure laminate).

## **Technical specifications:**

External dimensions: 440 x 413 x 120 mm (W x D x H)

Internal dimensions of drawer: 375 x 335 x 85 mm (W x D x H)

(2) side rails 25 x 10 x 350 mm

Material: Aluminium, (high pressure laminate), ABS

Surface: Anodised, HPL and ABS (= scratch, impact and disinfectant resistant)

Max. worktop load capacity: 25 kg Drawer load capacity max: 5 Kg

Fixed tube adapter ø 35 mm included in this configuration

Color: Aluminium and White

Warranty: 5 Years






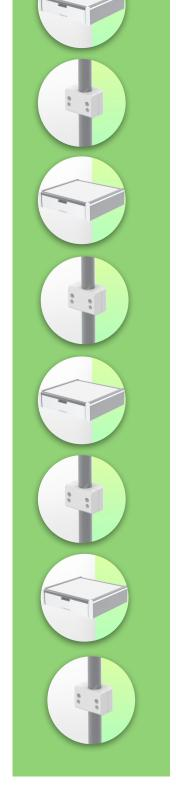


**Technical specifications** 

Part Number: WM 227.124

Medical Drawer with (2) side rails 25 x 10 x 350 mm Internal dimensions 375 x 335 x 85 mm For mounting on fixed  $\emptyset$  35mm tube














Part Number: WM 227.124

**Technical specifications** 

with (2) cide rails 25 v 10 v 350 mm Internal dimensions 275 v 325 v 85 mm


Medical Drawer with (2) side rails 25 x 10 x 350 mm Internal dimensions 375 x 335 x 85 mm For mounting on fixed  $\emptyset$  35mm tube















**Technical specifications** 

Part Number: WM 227.124

Medical Drawer with (2) side rails 25 x 10 x 350 mm Internal dimensions 375 x 335 x 85 mm For mounting on fixed  $\emptyset$  35mm tube







